

nmma.org

ECONOMIC SIGNIFICANCE OF RECREATIONAL BOATING IN

MASSACHUSETTS



TOTAL ANNUAL **ECONOMIC IMPACT**

\$529.1 MILLION

CONGRESSIONAL DISTRICT 9

Number of Recreational Boats*

40,102

Recreational Boating Industry Businesses

385

Total Jobs

4,287

Annual Recreational Boating-Related Spending

\$221.3 MILLION

RECREATIONAL BOATS IN MA-9

TOTAL BOATS*	40,102
REGISTERED BOATS	40,102
Power boats	34,499
PWCs	1,894
Sailboats	3,238
Other Boats	471
HOUSEHOLDS PER BOAT	7.4







BUSINESSES IN MA-9

TOTAL BUSINESSES

Boat Building

Boat Services

Motor / Engine Mfgr. Accessory / Supplies Mfgr.

Dealers / Wholesalers



385

15

27

53

290

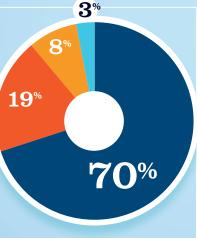


* Total boats are registered boats as reported by states to the USCG.

RECREATIONAL BOATING **CREATES JOBS IN MA-9**

OTAL BOATING JOBS	2,975
Boat Building	89
Motor / Engine Mfgr.	-
Accessory / Supplies Mfgr.	245
Dealers / Wholesalers	565
Boat Services	2,076



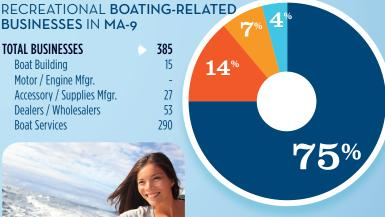


BOAT BUILDING

■ BOAT SERVICES MOTOR/ENG. MFGR. †

ACC./SUPPLIES MFGR.

DIRS/WHOLESALERS



BOAT BUILDING

DLRS/WHOLESALERS

MOTOR/ENG. MFGR. †

BOAT SERVICES

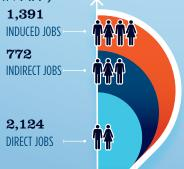
ACC./SUPPLIES MFGR.

† 0%

ESTIMATED JOBS IMPACT OF RECREATIONAL BOATING-RELATED SPENDING IN MA-9

EST. TOTAL JOBS	4,287
EST. TOTAL LABOR INCOME	\$176.8
Est. Direct Income	\$73.2
Est. Indirect Income	\$42.7
Est. Induced Income	\$60.9





RECREATIONAL BOATING **INDUSTRY SALES IN MA-9**

Boat Building	MILLIONS \$23.0
Motor / Engine Mfgr.	\$0.0
Accessory / Supplies Mfgr.	\$35.2
TOTAL MFGR. SALES	\$58.2
Dealers / Wholesalers	\$271.2
Boat Services	\$520.9
TOTAL RETAIL & SERVICES SALES	> \$792.1
O DOLT DIVIDUO	015011500

BOAT BUILDING

DLRS/WHOLESALERS BOAT SERVICES

MOTOR/ENG. MFGR. ACC./SUPPLIES MFGR.

